THE 2017 TAX ACT

How We Got there and What Does It Mean

Hank Gutman
Ivins, Phillips & Barker,
Chartered
Steven Rosenthal
Urban-Brookings Tax Policy
Center
May 17, 2018

A PRESCIENT COMMENT ON THE U.S. LEGISLATIVE PROCESS

 "You can always count on Americans to do the right thing, after they've tried everything else."
 Winston Churchill (emphasis added)

AGENDA

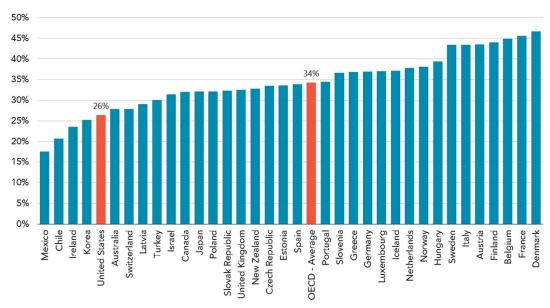
- The need for tax reform
 - The fiscal situation prior to enactment
- The legislative process
- The objectives of the TCJA
- How did process affect substantive outcome?
- How well did the TCJA comport with tax policy and stated objectives?
- Overall assessment
- Roads not taken
- What next?

THE NEED FOR TAX REFORM

- Politics, Politics
- Multinational corporation competitiveness
- High corporate tax rate
 - Effective tax rate is much lower
- Tax base erosion
 - IP transfers
 - Earnings stripping
 - Aggressive transfer pricing
- Inversions
 - CBO Report- 9/18/2017
- BEPS and state aid investigations

Was Tax Relief Necessary? Contrary to some claims US is a low-tax Country

Taxes as a Share of Gross Domestic Product OECD, 2015



Source: OECD Stat Extract. These are provisional estimates. 2014 data are used for Australia, Japan, and Poland. The OECD average is over the most recent available data.

THE FISCAL SITUATION PRIOR TO ENACTMENT

CBO projected increasing annual deficits through 2027

- Cumulative deficit \$9.5 tr.
- Outstanding debt at end of period- \$25 tr. (88.9% of GDP)

Effect of increased deficit

- Spending on interest increases substantially
- Because borrowing reduces total saving in the economy, the nation's capital stock would become smaller, and productivity and total wages would be lower
- Less flexibility to use tax and spending policies to respond to unexpected challenges
- Likelihood of a fiscal crisis increases.
 - Investors could demand higher interest rates to purchase government debt

OBJECTIVES OF THE LEGISLATION

- Lower corporate rate
- Lower business pass-through rate
- Territorial system for business income earned outside the U.S.
- Base erosion prevention (section 163(j), GILTI, BEAT)
- Encourage investment in the U.S. (FDII, Deemed repatriation)
- Middle class tax relief
- Wealth transfer tax repeal

THE LEGISLATIVE PROCESS

- The "regular order" was not available because the Republicans lacked 60 votes to overcome a filibuster.
- The legislation was considered in the Senate under the "reconciliation" process, which eliminates the filibuster obstacle, but has its own hurdles, each which would require 60 votes to overcome
 - The legislation could not lose more than \$1.5 trillion over the ten year budget window
 - Members committed to use JCT "scoring" to determine these effects for reconciliation purposes
 - Note the "gimmicks" that are used
 - Phase-in and phase out
 - Front and back load provisions
 - Some Senators initially said they would not vote for legislation that increases the deficit even though the budget resolution authorizes a deficit increase
 - They got comfortable using a "policy" baseline and factoring in economic growth projected by aggressive "dynamic" scoring models
 - Note the Administration claims for growthwindow
 - No deficit effect outside the 10 year budget window
 - This was/is a serious problem
 - Original Senate bill lost increasing amounts of money every year through 2027
 - Projections that revenue losses would increase outside the 10 year window
 - Manager's Amendment overcame this obstacle by sunsetting most of Title I (the individual provisions) and repealing the individual mandate of the ACA.
 - Non-revenue provisions were out of order

HOW WELL DID THE ACT COMPORT WITH STATED SUBSTANTIVE OBJECTIVES

- Structural changes
 - Measurement and taxation of domestic business income
 - Taxation of income earned outside the United States
 - Individual taxation
- Revenue effects
- Distributional effects
- Economic growth consequences

REVENUE CONSEQUENCES

Ten Year Revenue Cost

Ten-Year Estimated Revenue Cost of Major Categories of Tax Provisions in TCJA



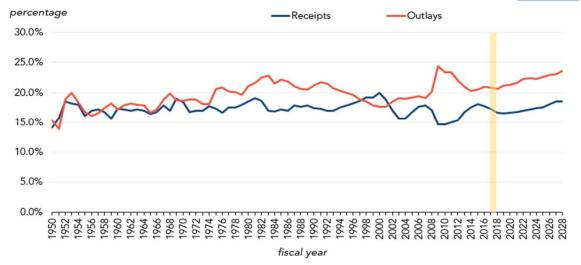
Source: House of Representatives, "Tax Cut and Jobs Act, Conference Report to Accompany H.R. 1," 115 Cong. 1st Sess., Report 115-466, pp. 683-692.

WIDENING DEFICITS

Total Federal Receipts and Outlays

Share of National GDP, 1950 - 2028





Source: Office of Management and Budget (OMB), Historical Tables, Table 1.3; Congressional Budget Office (CBO), 10-Year Budget Projections, Table 4.1. Last accessed April 27, 2018.

Note: Estimates from CBO's Baseline Budget Projections for fiscal years 2018 to 2028 (April 2018).

CBO ANNUAL ECONOMIC PROJECTIONS

•	ons, by (
	Actual,											
	2017	2018	2019	2020	2021	2022	2023	2024	2025	2026	2027	
					Percentage Change From Year to Year							
Gross Domestic Product												
Real'	2.3	3.0	2.9	2.0	1.5	1.5	1.6	1.7	1.8	1.7	1.8	
Nominal	4.1	5.0	4.9	4.1	3.7	3.7	3.8	3.9	3.9	3.8	3.9	
Inflation												
PCE price index	1.7	1.8	1.9	2.1	2.1	2.1	2.1	2.1	2.0	2.0	2.0	
Core PCE price index"	1.5	1.8	2.0	2.2	2.2	2.1	2.1	2.0	2.0	2.0	2.0	
Consumer price index'	2.1	2.2	2.2	2.4	2.5	2.5	2.4	2.4	2.4	2.4	2.4	
Core consumer price Index"	1.8	2.1	2.4	2.6	2.6	2.5	2.4	2.4	2.4	2.3	2.3	
GDP price index	1.8	1.9	2.0	2.1	2.2	2.2	2.2	2.2	2.1	2.1	2.1	
Employment Cost Index"	2.6	2.9	3.4	3.6	3.6	3.4	3.3	3.2	3.2	3.1	3.1	
					Cal	endar Ye	ır Year Average					
Unemployment Rate (Percent)	4.4	3.8	3.3	3.6	4.1	4.6	4.7	4.8	4.8	4.9	4.8	
Payroll Employment												
(Monthly change, in thousands)"	181	211	182	62	21	28	41	53	62	56	65	
Interest Rates (Percent)												
Three-month Treasury bills	0.9	1.9	2.9	3.6	3.8	3.6	3.1	2.8	2.7	2.7	2.7	
Ten-year Treasury notes	2.3	3.0	3.7	4.1	4.2	4.0	3.8	3.7	3.7	3.7	3.7	
Tax Bases (Percentage of GDP)												
Wages and salaries	43.1	43.2	43.5	43.9	44.0	44.1	44.1	44.2	44.2	44.3	44.3	
Domestic economic profits	8.9	9.5	9.6	9.0	8.6	8.2	8.1	8.0	8.0	8.0	8.0	
Tax Bases (Billions of dollars)												
Wages and salaries	8,351	8,795	9,304	9,759	10,160	10,559	10,973	11,408	11,867	12,337	12,837	13
Domestic corporate profits'	1,732	1,931	2,045	2,004	1,975	1,970	2,006	2,078	2,161	2,233	2,325	
Nominal GDP (Billions of dollars)	19,391	20,362	21,369	22,247	23,079	23,937	24,857	25,832	26,849	27,866	28,957	3

CBO BASELINE BUDGET PROJECTIONS

													Tot	al
	Actual,												2019-	2019-
	2017	2018	2019	2020	2021	2022	2023	2024	2025	2026	2027	2028	2023	2028
						In Billions of Dollars								
Revenues	3.316	3.338	3,490	3.678	3.827	4.012	4.228	4,444	4.663	5,002	5.299	5.520	19,234	44.162
Outlays	3.982	4.142	4,470	4,685	4,949	5.288	5,500	5,688	6.015	6,322	6.615	7.046	24.893	56.580
Deficit	-665	-804	-981	-1,008	-1.123	-1.276	-1.273	-1,244	-1.352	-1.320	-1.316	-1.526	-5.660	-12,418
Debt Held by the Public														
at the End of the Year	14,665	15.688	16,762	17,827	18.998	20.319	9 21,638	22,932 2	4.338	25,715	27.087	28.671	n.a.	n.a.
					As	a Percen	tage of C	iross Doi	mestic Pr	oduct				
Revenues	17.3	16.6	16.5	16.7	16.7	16.9	17.2	17.4	17.5	18.1	18.5	18.5	16.8	17.5
Outlays	20.8	20.6	21.2	21.3	21.6	22.3	22.3	22.2	22.6	22.9	23.1	23.6	21.8	22.4
Deficit	-3.5	-4.0	-4.6	-4.6	-4.9	-5.4								-
Delicit	-3.3	-4.0	-7.0	-7.0	-7.7	-5.4	-5.2	-4.9	-5.1	-4.8	-4.6	-5.1	-4.9	-4.9
Debt Held by the Public														
at the End of the Yea r	76.5	78.0	79.3	80.9	83.1	85.7	87.9	89.6	91.5	93.1	94.5	96.2	n.a.	n.a.
Memorandum:														
Deficit as a Percentage														
of GDP. Adjusted to														
Exclude Timing Shifts'	-3.5	-4.2	-4.6	-4.6	-4.9	-5.1	-5.1	-5.1	-5.1	-4.8	-4.6	-4.8	-4.9	-4.9

POTENTIAL DEFICIT EFFECTS

Deficit under alternative assumptions

Preliminary Estimate of Deficits After Enactment of TCJA and Estimates Assuming Permanently Higher and Lower 1% Growth



Sources: Same as figure 3 and Congressional Budget Office, "The Budget and Economic Outlook: 2017 to 2027," Jan. 24, 2017, Appendix B, Table B-1 [CBO "rules of thumb"].

ASSORTED ESTIMATES OF THE EFFECTS OF THE 2017 ACT ON THE LEVEL OF REAL GDP

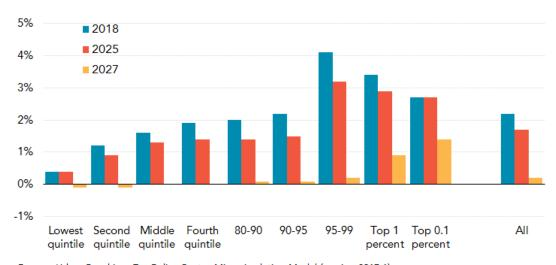
Percent										
						Tenth				
		Fi	rst Five Ye	ars		Year		Average		
							2018-	2023-	2018-	
	2018	2019	2020	2021	2022	2027	2022	2027	2027	
Moody's Analytics	0.4	0.6	0.2	0.1	0.0	0.4	0.3	0.3	0.3	
Macroeconomic Advisers	0.1	0.3	0.5	0.6	0.6	0.2	0.4	0.5	0.5	
Tax Policy Center"	0.8	0.7	0.5	0.5	0.5		0.6	0.3	0.5	
International Monetary Fund	0.3	0.9	1.2	1.2	1.0	-0.1	0.9	0.3	0.6	
Joint Committee on Taxation						0.1 to 0.2	0.9	0.6	0.7	
Congressional Budget Office	0.3	0.6	0.8	0.9	1.0	0.6	0.7	0.8	0.7	
Goldman Sachs	0.3	0.6	0.7	0.7	0.7	0.7	0.6	0.7	0.7	
Tax Foundation	0.4	0.9	1.3	1.8	2.2	2.9	1.3	2.9	2.1	
Penn Wharton Budget Model						0.6 to 1.1				
Barciays	0.5									
Sources: Congressional Budget Office and the organizations listed above.										
	~	~								

TAX BENEFIT/BURDEN FROM 2017 TAX ACT

FIGURE 1

Percent Change in After-tax Income of the Conference Agreement for the Tax Cuts and Jobs Act By expanded cash income percentile, 2018, 2025, and 2027





Source: Urban-Brookings Tax Policy Center Microsimulation Model (version 0217-1).

COMPETITIVE EFFECTS

Where will the factories go?

- Plus: Rate cut 14% (really 12.5% w/state and 199 repeal)
- Plus: Expensing (qualified property, esp. with marginal returns)
- Minus: Interest Limitations (esp. for private equity)
- Plus: <u>FDII</u> (for high-return exports)
- Plus: GILTI (discourages low-tax, high-return outbound capex)
- Minus: <u>BEAT</u> (discourages large inbound investment (with lots of loopholes and rough justice))
- Minus: Other rev raisers (NOLs limits, financial co. tax hikes)
- Minus: Tax competition lowers foreign rates

• Net Positive (average, with significant variation) for shifting capex to U.S. except for(large) inbound compared to prior law

Source: Tax Notes, January 29, 2018

OTHER CONSEQUENCES

- Permanence
 - What happens to sunsetting provisions?
- Simplification
 - True on individual side
 - Complicated on business side
 - Pass-through provision (section 199A)
 - Foreign provisions
- Coherence
- Compatibility with WTO and treaties
- Response of other countries
- Tax accounting issues

PATHS NOT TAKEN

- Destination-Based Cash Flow Tax
- VAT
- World-wide system with current taxation
- Integration
- Taxation of unrealized appreciation in property held at death and transferred by gift

WHAT NEXT

- Technical Corrections
- Dealing with expiring provisions
- Administration/compliance/enforcement

OVERALL ASSESSMENT

- This was tax change, not tax reform (efficiency, simplicity, and fairness are not improved).
- The construct is unstable and will have to be revisited
- The fiscal consequences, combined with the "budget deal" that adds significantly to the deficit, are ominous.